revision: date: DOUBLE GLAZED PRODUCT

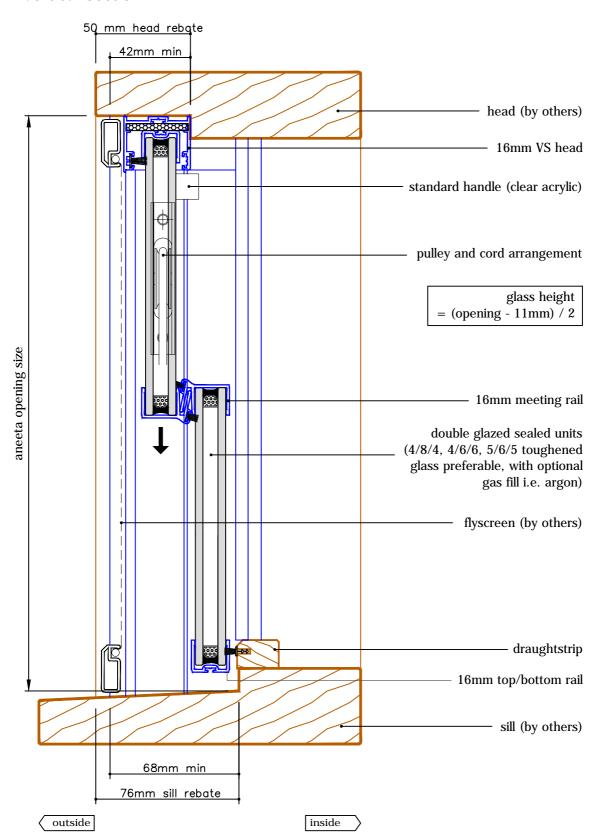


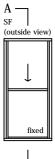
### 2 pane servery 16mm double hung in timber frames

(bottom pane fixed - medium box, double glazed - Interlocking model)

with aluminium covers vertical section A-A

Jun 2013





Jun 2013

# DOUBLE GLAZED PRODUCT

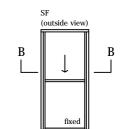


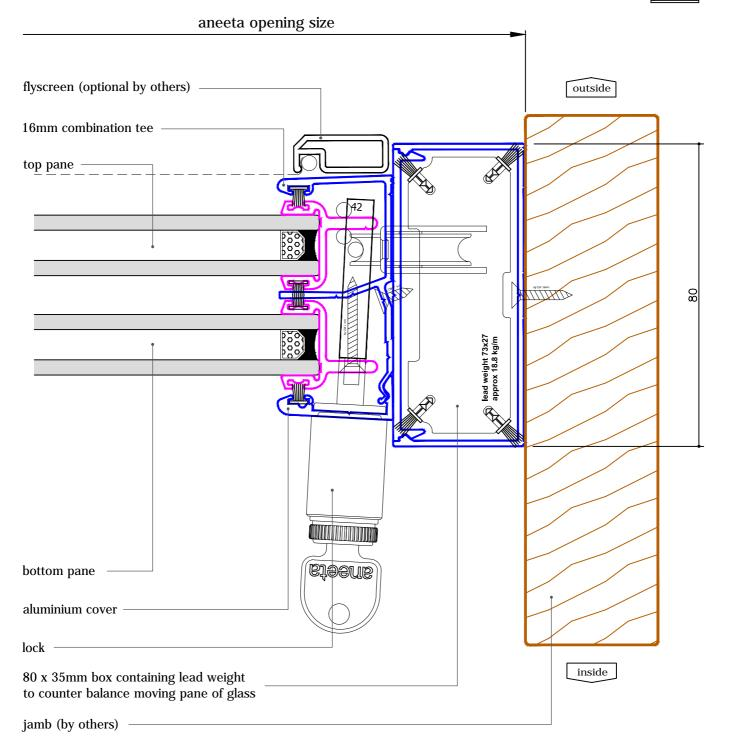
#### 2 pane servery 16mm double hung in timber frames

(bottom pane fixed - medium box, double glazed - Interlocking model)

with aluminium covers horizontal section B-B

glass width = opening - 110mm





revision: date:

Jun 2013

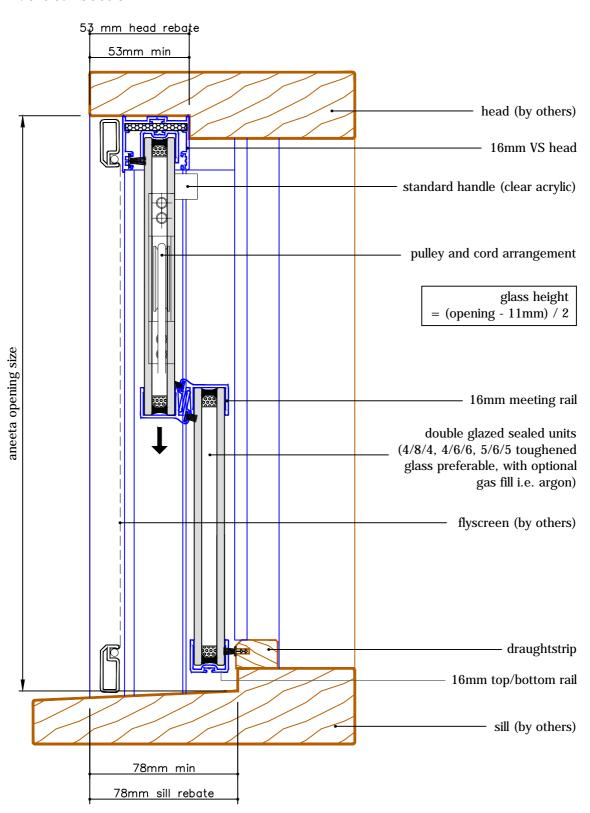
# DOUBLE GLAZED PRODUCT



### 2 pane servery 16mm double hung in timber frames

(bottom pane fixed - large box, double glazed - Interlocking model)

with aluminium covers vertical section A-A



inside

revision: date:

Jun 2013

# DOUBLE GLAZED PRODUCT

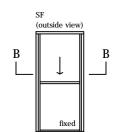


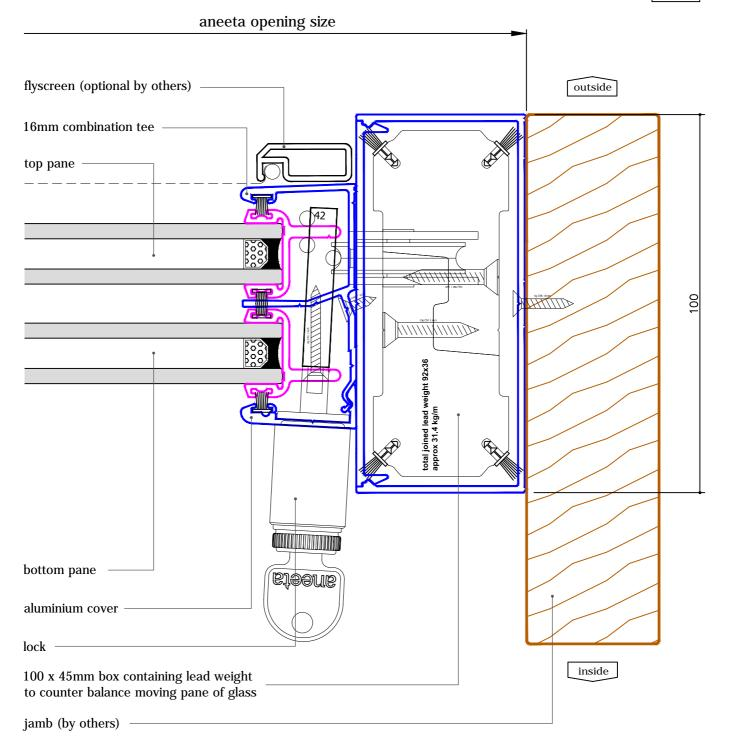
### 2 pane servery 16mm double hung in timber frames

(bottom pane fixed - large box, double glazed - Interlocking model)

with aluminium covers horizontal section B-B

glass width = opening - 130mm





revision: Jun 2013 date:

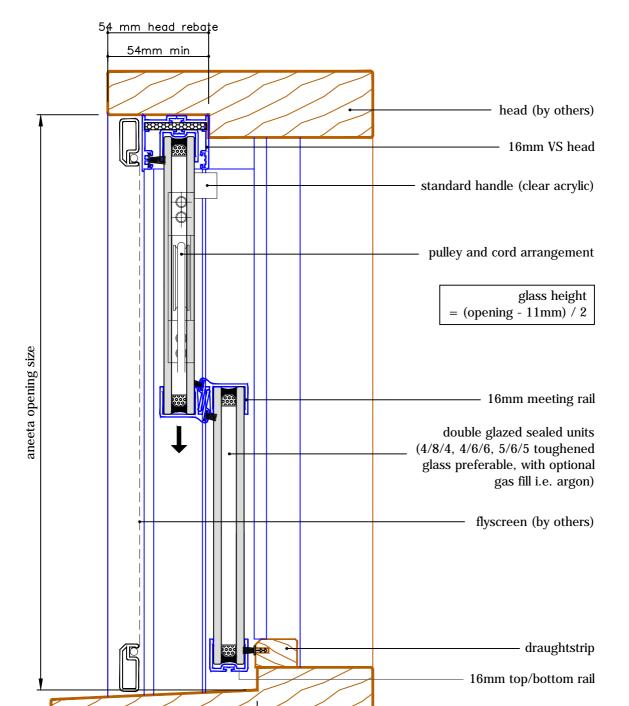
### DOUBLE GLAZED PRODUCT



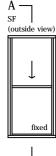
### 2 pane servery 16mm double hung in timber frames

(bottom pane fixed - extra large box, double glazed - Interlocking model)

with aluminium covers vertical section A-A



inside



79mm min 79mm sill rebate sill (by others)

revision: 2
date: Jun 2013

DOUBLE GLAZED PRODUCT



#### 2 pane servery 16mm double hung in timber frames

(bottom pane fixed - extra large box, double glazed - Interlocking model)

with aluminium covers horizontal section B-B

glass width = opening - 192mm

